Representation Error in Ocean Data Assimilation

Robert N. Miller James G. Richman David Behringer Yvette H. Spitz

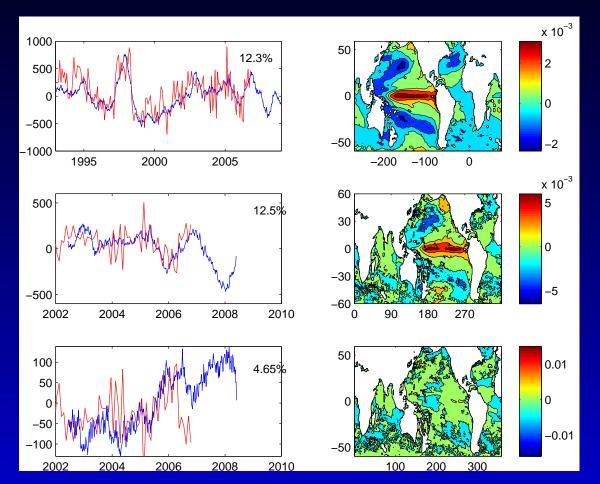
Outline

- Data assimilation works by using model-data misfits to correct the model state of the system
- The causes of some of the observed variability are not reflected in the model, and that portion of the observed variability cannot be usefully assimilated
- We propose a method for constructing statistical error estimates that account for representation error explicitly
- We describe the results of our first implementation of our methods within the framework of the operational climate forecast system.

Estimating Representation Error

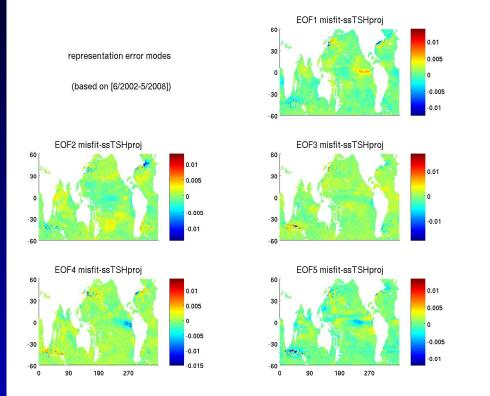
- 1. Compute multivariate EOFs of a 16 year run of the ocean component of CFS
- 2. Estimate number of significant degrees of freedom (DOF) by the Preisendorfer test. The span of the significant DOF is the "model space"
- 3. Project a series of model-data misfits into the model space. Assume: innovations their projections on the model space = instrument error + representation error.
- 4. The significant EOFs of the the innovations their projections into model space are assumed to span the space of representation errors.

Surface Variability



Lead PCs and EOFs of SST variability. Top to bottom: SST variability derived from surface multivariate EOF; PC and EOF of satellite analysis; PC and EOF of misfit

Representation Error EOFs



chkEOF_misfit_minus_proj.m 18-Apr-2010

Preisendorfer test shows 106 significant EOFs, about 75% of the total misfit variance.

The New Assimilation Scheme

• Assimilate data by 3DVAR:

$$J = \frac{1}{2} (\mathbf{x} - \mathbf{x}^{(b)})^T E^{-1} (\mathbf{x} - \mathbf{x}^{(b)}) + \frac{1}{2} (z - H\mathbf{x})^T F^{-1} (z - H\mathbf{x})$$

$$\delta J = \delta \mathbf{x}^T \left(E^{-1} (\mathbf{x} - \mathbf{x}^{(b)}) - H^T F^{-1} (z - H\mathbf{x}) \right)$$

$$\nabla J = E^{-1} (\mathbf{x} - \mathbf{x}^{(b)}) - H^T F^{-1} (z - H\mathbf{x})$$

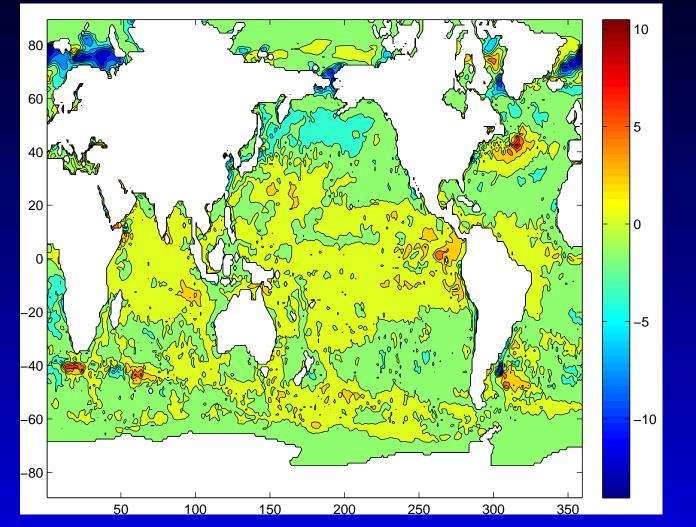
- Obs error covariance F appears only in the term $H^T F^{-1}(z H\mathbf{x})$
- Write $F = D + uu^T$ where D is diagonal and columns of u span representation error space.

Effect of Augmentation of F

- Calculation of F^{-1} will be inexpensive.
- Example: a 1D representation error subspace
- Let $F = \sigma^2 I + u u^T$, σ^2 the obs error variance and u a vector with $u^T u = r^2 > \sigma^2$. The Sherman-Morrison formula:

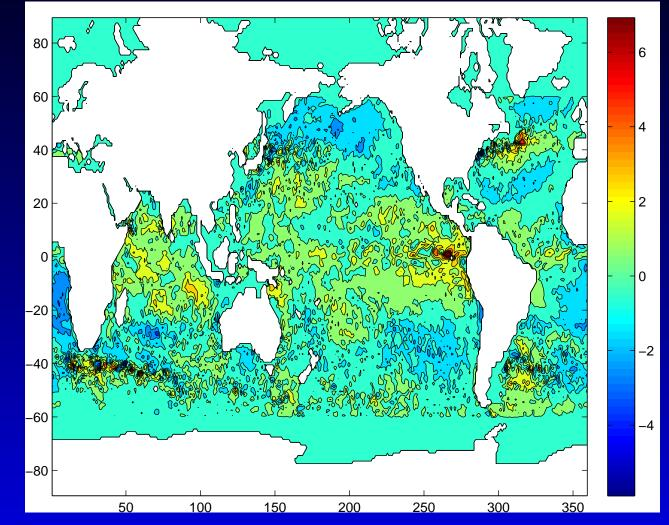
$$(\sigma^2 I + uu^T)^{-1} = \frac{1}{\sigma^2} \left(I - \frac{uu^T}{\sigma^2 + u^T u} \right)$$

- Multiplying the innovation by F^{-1} will thus have the effect of damping the component parallel to uby a factor of $\sigma^2/(r^2 + \sigma^2) << 1$
- We work with 106 basis vectors and apply the generalized S-M formula



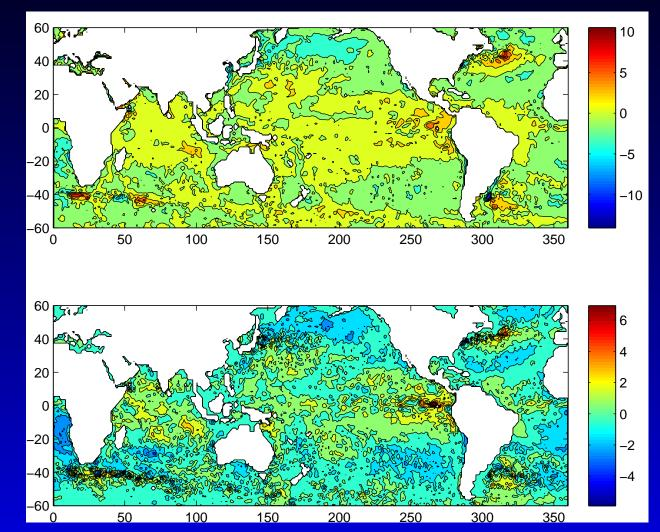
SST misfit on June 30, 2003, following a 6 month run

Error Space Representation



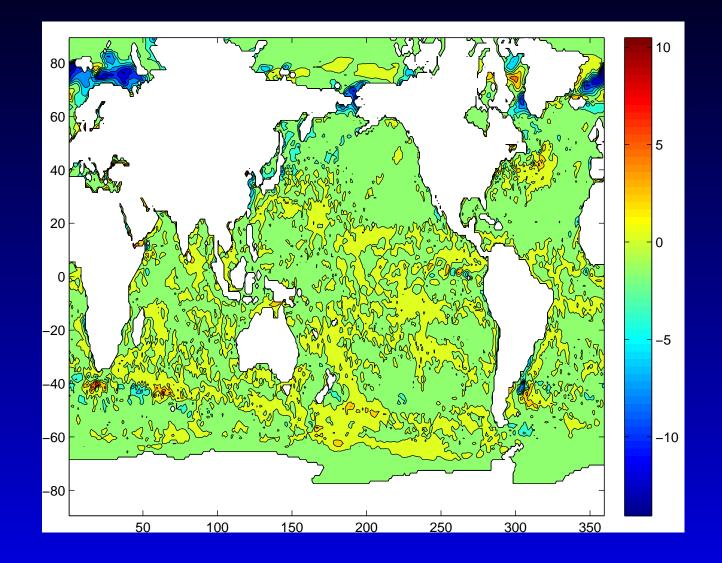
Best fit of a linear combination of representation error EOFs to misfit. $R^2 = 57\%$ Note difference in scales.

Error Space Projection into Representation

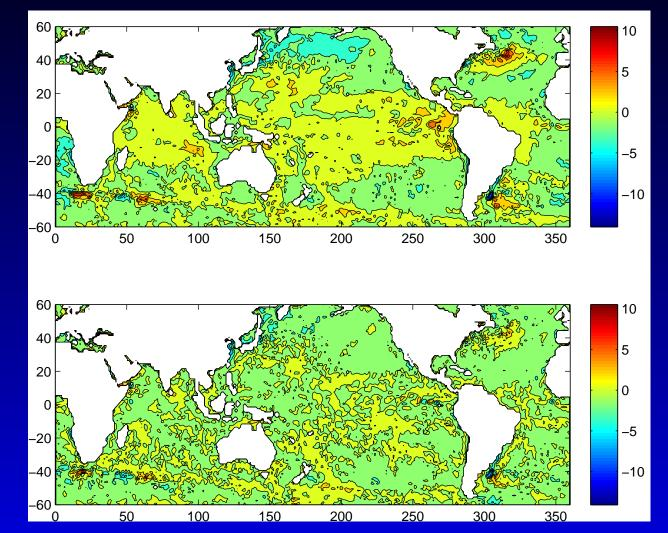


Best fit of a linear combination of representation error EOFs to misfit. $R^2 = 57\%$

Misfit-Representation Error



Misfit-Representation Error



Top: misfit; Bottom: misfit-projection into EOF space

Summary

- We have devised a methods for estimating the statistics of representation error for OGCMs
- Following a first experiment in the north Pacific, we have incorporated our representation error estimates into a 3DVAR data assimilation scheme applied to 0.5° global MOM4
- First results show the scheme behaving as expected, i.e., the representation error accounts for a significant fraction of the variance of the misfit
- The patterns assigned to representation error are evidently not participating in the assimilation

Next Steps

- Simulate representation error as an autoregressive process
- Model SST as a sum of model output and simulated representation error
- Ensemble experiments
- The EnKF
- Extend to use with altimeter data

nagging worries

- drifts and biases
- underestimate of model capabilities due to limitations of available data sets

Future directions

- Extension to estimation of model error
- Investigation of response of model atmosphere
- Climate applications